

Cardboard Diorama Disaster Prevention Class

Making it yourself makes you think about it.



ASSOCIATION FOR PROMOTION OF BOSAI-DIORAMA

Excuse me but...

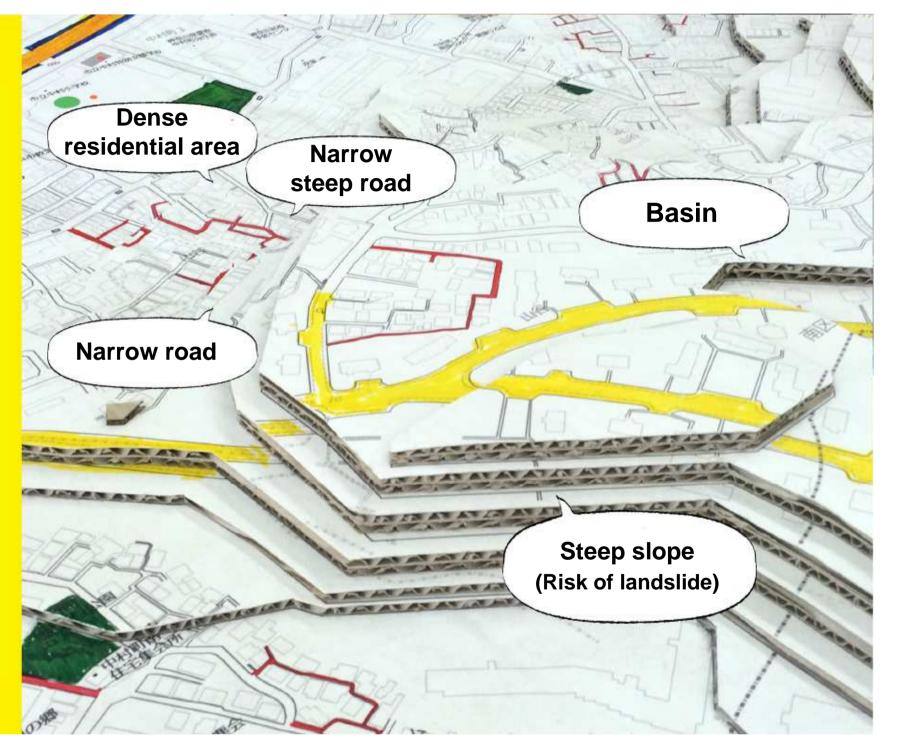
Do you know the geographical features of your own town?

I've got a question.



in Yokohama **Residential area**

diorama make a If we



When you are trying to flee from a tsunami or flood, it will help you decide instantly if you know where the high places, slopes and steps are.

When you know the geographical features

You will understand the danger of sediment disasters, and will be able to think about where you live and community development.





Let's use a cardboard diorama to think about disaster prevention in order to learn life-saving behaviors.










Make

Notice and get interested











Make it your own business

_ _ _ _ _ _ _ _ _ _ _ _

From here, let's flee to this evacuation center.

Rather than this road, let's choose a wide road.

My granny is in a wheelchair so she cannot take the steps.



Activities started in 2015 As far as Akita in the north, Kumamoto in the south and Tuvalu in the east


Active in:

- Elementary, junior and senior high schools
- Regional community development activities
- Disaster prevention events

Elementary school disaster prevention class (宮城県女川町)

3D simulation of tsunami flooding based on lessons learnt from earthquake disasters

As material for a senior high school class (Tagajo City, Miyagi)



Learnt about ridges and valleys, and thought about the risk of sediment disaster

Disaster prevention event at an apartment block

(Takatsu-ku, Kawasaki, Kanagawa)



U.N. Training for Women Leaders

UNITAR Hiroshima Office, Women's Leadership in Tsunamibased Disaster-risk Reduction Training Programme (Vaiaku Island, Tuvalu)

Seeing is better than hearing. No language barriers!



We recreated the geographical features of the sea bottom, and comprehensively discussed the environment and risk factors.

As learning material for environmental studies

(Kita-ku, Tokyo)



Town re-development project (Shibuya, Tokyo)

and .

We assembled the diorama at the beginning of the workshop, and use it as a base for discussion.

Use the dioramas made in the community

(Yokohama Municipal Subway Yoshinocho Station, Minami-ku, Yokohama, Kanagawa)

So this is the diorama my children helped make!

The children's activities are a way of getting adults and the community involved!

Based on the keyword of "disaster prevention", the cardboard dioramas connect communities.



ASSOCIATION FOR PROMOTION OF BOSAI-DIORAMA